







TSTEP2 Install VScode

VSTEP3 Edit webpage

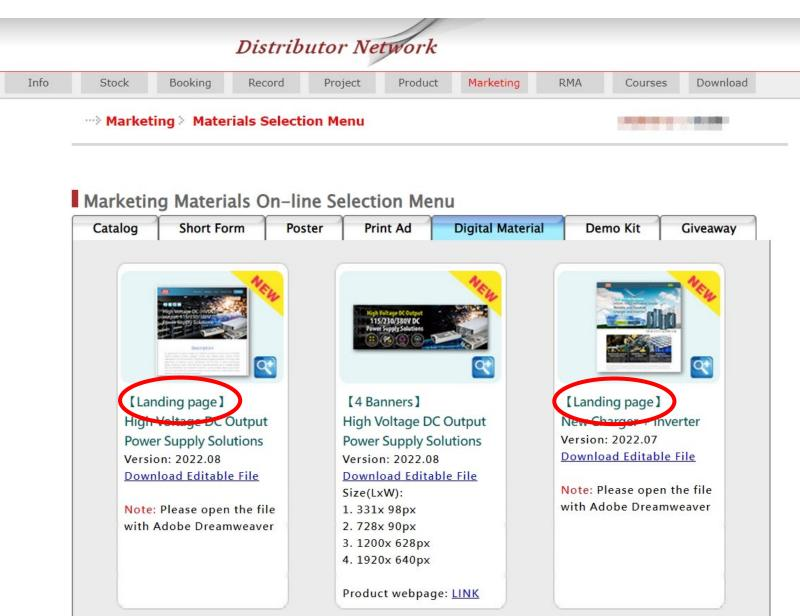
TSTEP4 Completed

JEAN WELL



1. Login the MW CRM

Download the **landing** page you need.

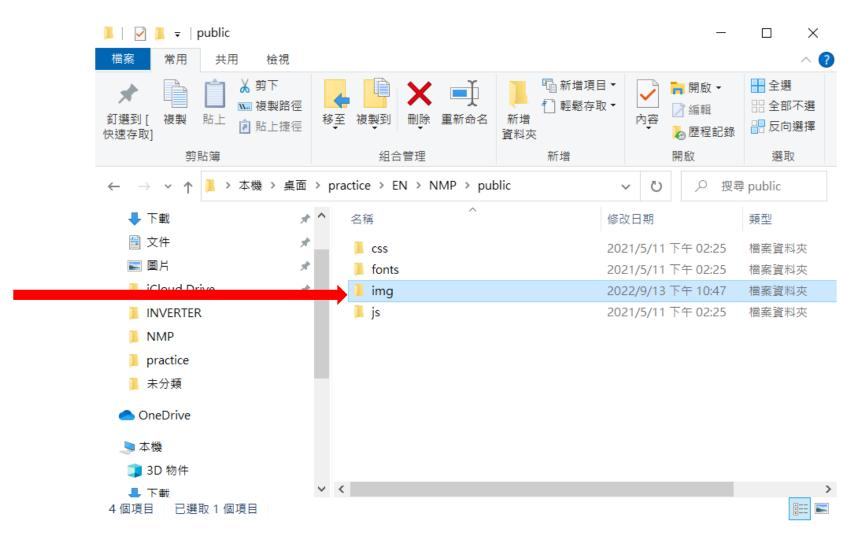


STEP1 Preparation



2. Unzip the file

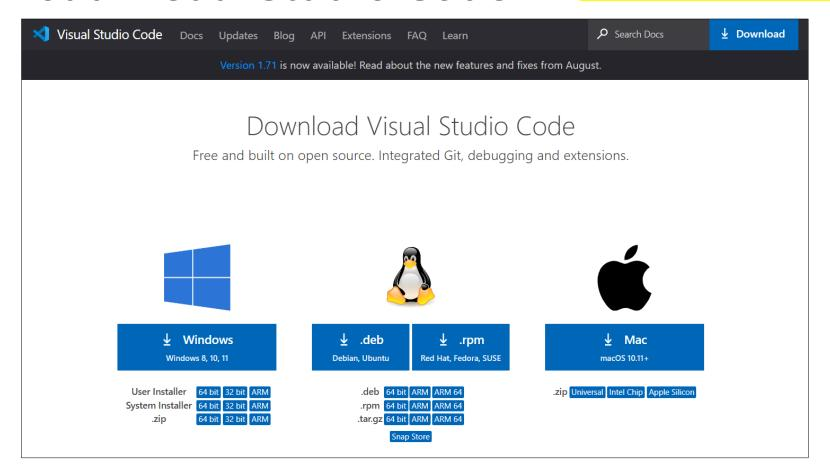
- a. Save the file to the appropriate place of your website
- b. Save your logo in the "img" folder





1. Download Visual Studio Code

https://code.visualstudio.com/Download




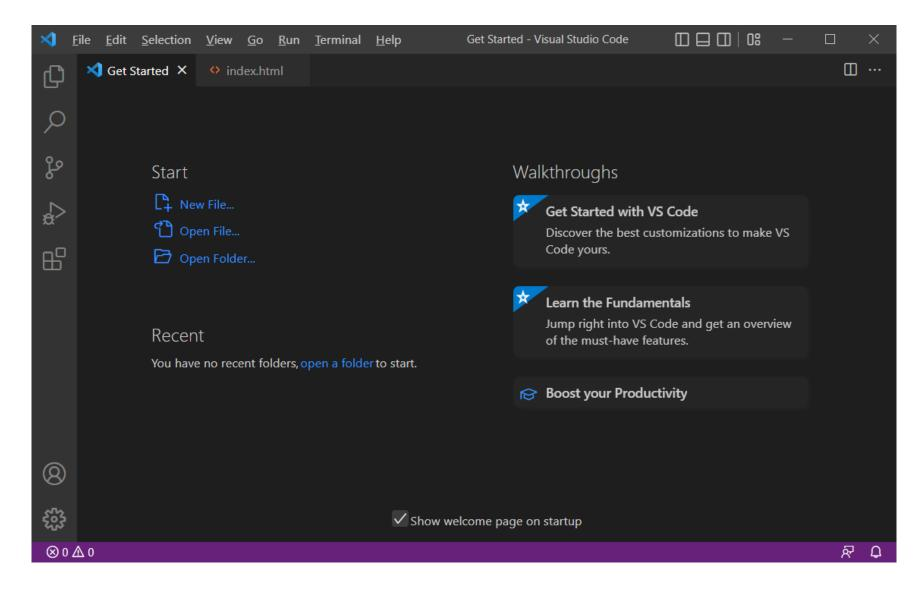
X If you have Adobe Dreamweaver, please edit the webpage with it!

STEP2 Install VS Code



2. Install

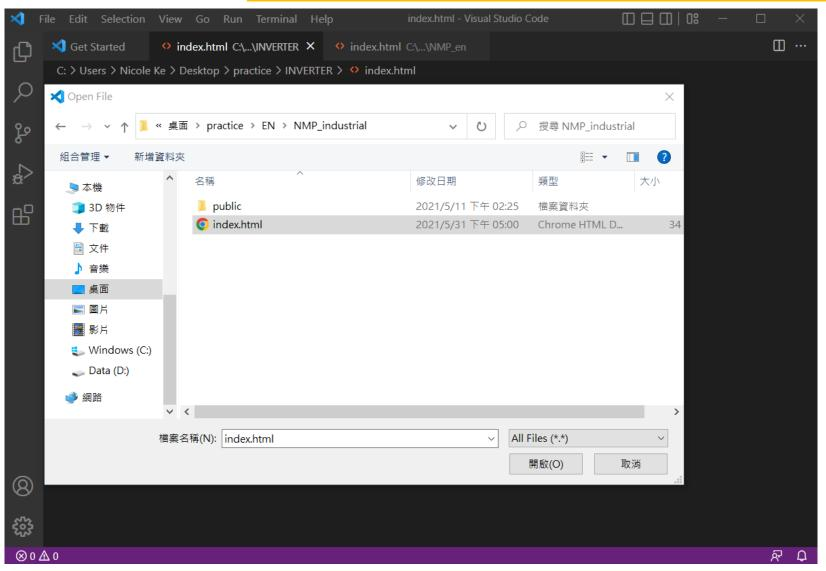






2. Open index.html

Take NMP Landing page for example



M Get Started

611

612

617

⊗0 **∆**0



3. Find the logo of the webpage

index.html C:\...\NMP industrial X

ndustrial > 💠 index.html > 😭 html

【Blue Circle 】 "Ctrl+F" and type "logo" to find it.

index.html C:\...\INVERTER

</div>

<div class="copyrigh

b. 【Red Circle+Yellow parts】 Replace with your logo's name

File Edit Selection View Go Run Terminal Help

C: > Users > Nicole Ke > Desktop > practice > EN > NMP

</div> </footer>

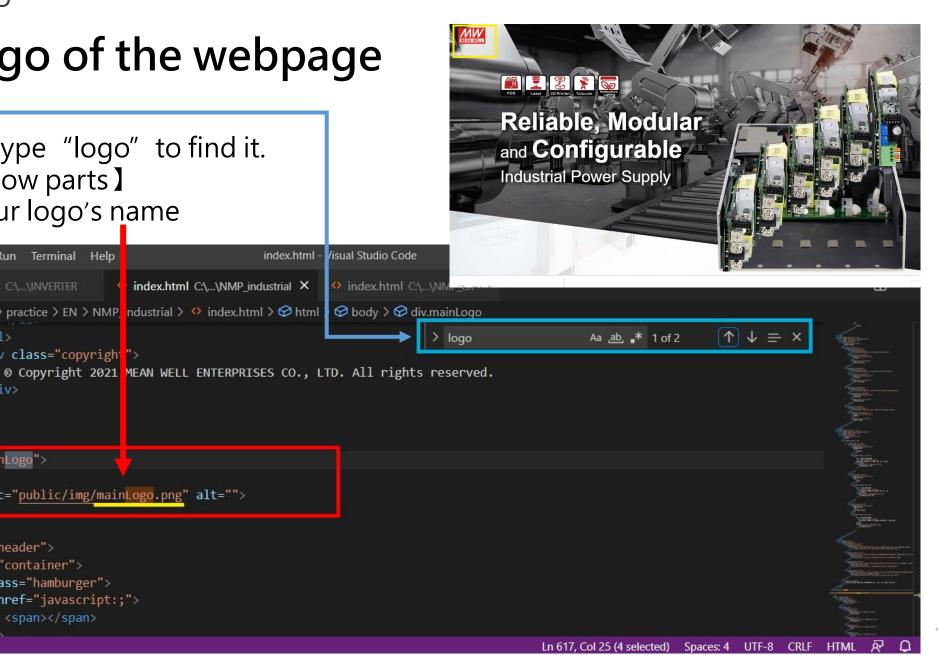
<div class="mainLogo">

<header class="header";</pre>

<div class="container">

<div class="hamburger">

</div>





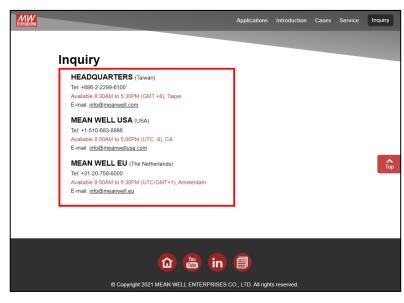
4. Find the Contact Information

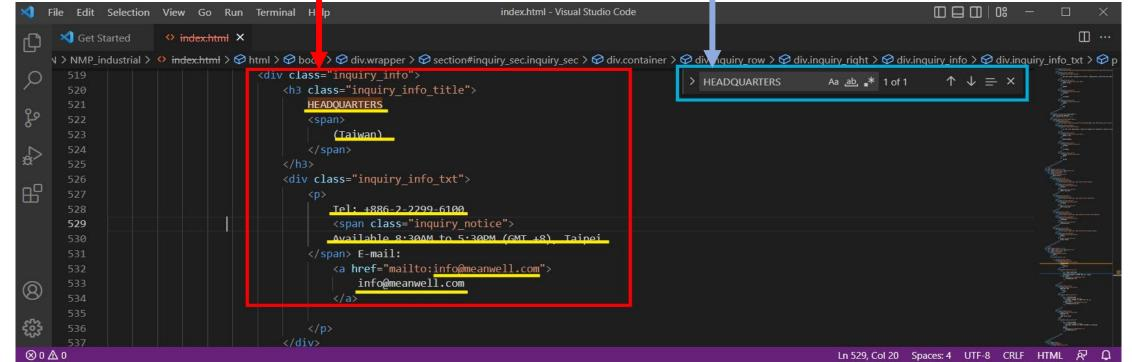
a. 【Blue Circle】

"Ctrl+F "and type "headquarters" to find it.

b. 【Red Circle+Yellow parts】

Replace with your information or remove it





STEP4 Completed





Inquiry

Moscow

Tel: +7 (495) 995-0901 E-mail: msk@compel.ru

St. Petersburg

Tel: +7 (812) 327-9404 E-mail: spb@compel.ru

Novosibirsk

Tel: +7 (383) 211-9087 E-mail: nsk@compel.ru











© Copyright 2021 MEAN WELL ENTERPRISES CO., LTD. All rights reserved.





Your Reliable Power Partner